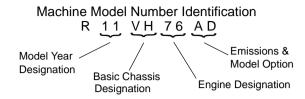
# **MODEL INFORMATION**

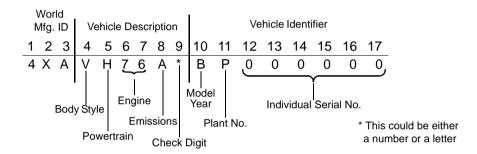
#### **Model Identification**

The machine model number must be used with any correspondence regarding warranty or service.



### **Engine Designation Number**

#### VIN Identification

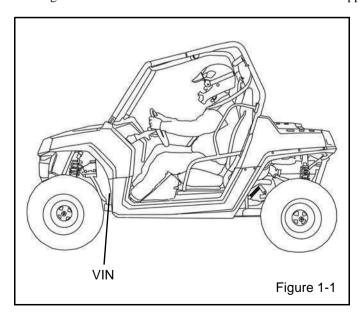


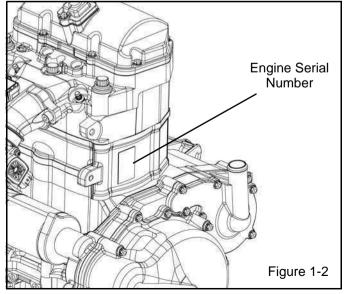
## **Vehicle and Engine Serial Number Location**

Whenever corresponding about a Polaris ORV, refer to the vehicle identification number (VIN) and the engine serial number.

The VIN can be found stamped on a portion of the front left frame rail, close to the left front wheel (see Figure 1-1).

The engine model and serial number can be found on a decal applied to the cylinder on the side of the engine (see Figure 1-2).





1.2